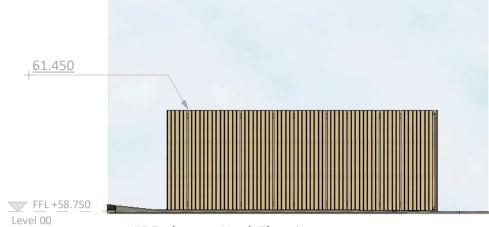


VIE Enclosure Plan 1:100


Responsibility is not accepted for errors made by others in scaling from this drawing. All construction information should be taken from figured dimensions only.

General Supplementary Notes:


- Refer to the M&E consultant's design for further gas store setting out and services design.
- Refer to the Structural Engineer's design for structural details and below-ground foundation setting out
- Information to be read in conjunction with relevant consultant designs and specifications for further details
- Refer to Landscape and Civil Engineers design for the location of the external MEP compounds



VIE Enclosure - North Elevation 1:100



VIE Enclosure - South Elevation 1:100



Llantrisant Health Park Pontyclun CF72 8XL

DRAWING TITLE Sprinkler & VIE Compound Drawings

STATUS CODE	SCALE
S4 - SUITABLE FOR REVIEW &	As indicated
AUTHORISATION	@A1
PROJECT - ORIGINATOR - FUNCTION - SPATIAL - FORM - DISCIPLINE - NUM	BER STATUS_REVISION
W550-STL-00-00-DR-A-09011	PL_PL02
	· · ·